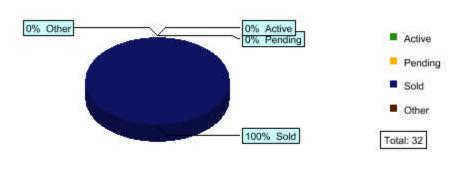
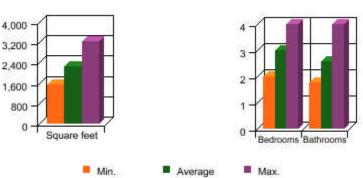
Statistical Chart Report

Listings as of 01/14/09 at 9:52am

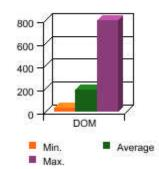
Listings per Status

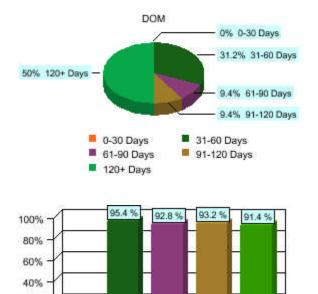


Minimum, Average, Maximum



Days On Market Analysis



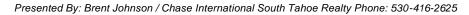


Avg SP % LP

31-60 Days 61-90 Days

Listing Price\Selling Price





20%

0% -

0-30 Days

91-120 Days 120+ Days

Info deemed reliable but not guaranteed. DOM may not reflect total days property has been on market Copyright ©2009 Rapattoni Corporation. All rights reserved.